

1 Supplementary File

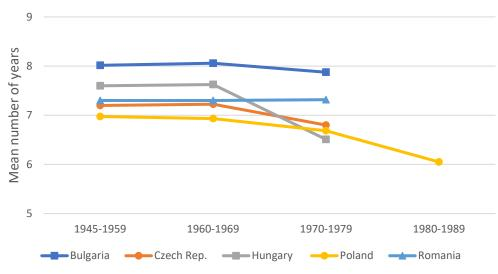
2

3

4 5

6

Years spent in union(s) by age 30



Years spent in union(s) at age 30

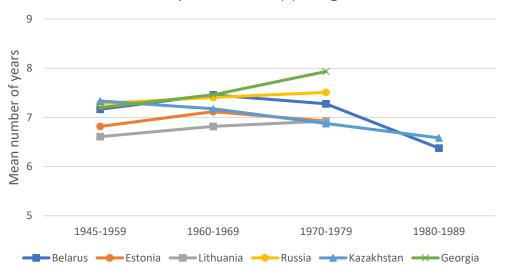
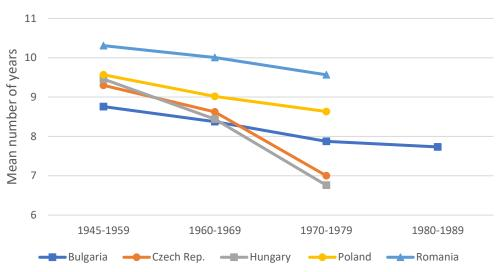
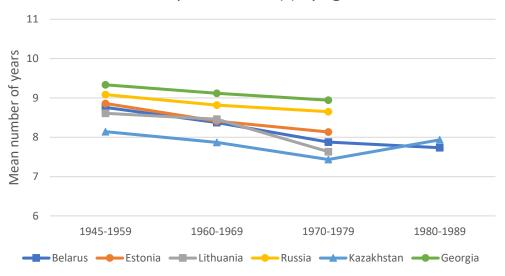


Figure A. Average number of years women spent in co-residential unions, by country and birth cohorts, excluding women who never enter a union before age 30.

Years spent in union(s) by age 35



Years spent in union(s) by age 35



8

9

10

7

Figure B. Average number of years women spent in co-residential unions before age 35, by country and birth cohorts, including women who do and do not enter a union before age 30.